

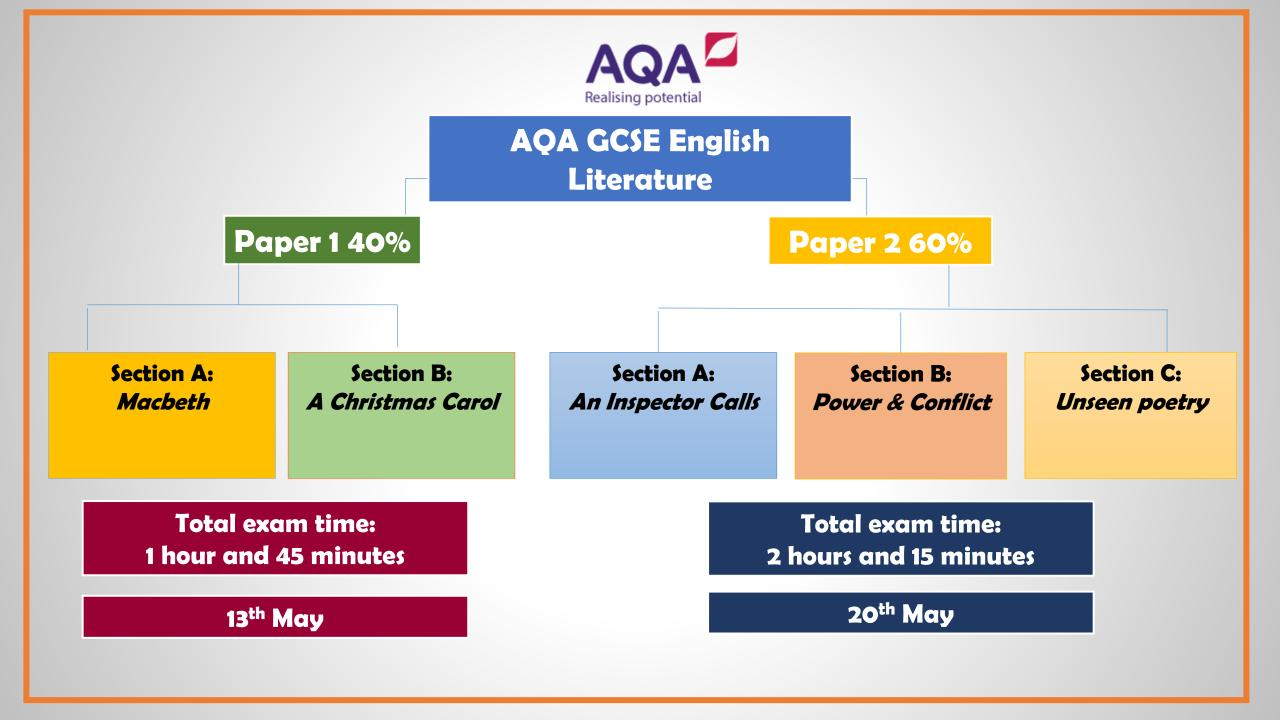
BROOKFIELD COMMUNITY SCHOOL

COMMITTED TO EXCELLENCE

The Route to Exams

How to revise for English







AQA GCSE English

24 days.

ı C: poetry

Total exam time:
1 hour and 45 minutes

13th May

Total exam time: 2 hours and 15 minutes

20th May



AQA GCSE English Language

Paper 1 50%

Paper 2 50%

Section A:

Reading

unseen literature
fiction text

Section B:
Writing
Descriptive or
narrative writing

Section A:
Reading
1 non-fiction and 1
literary non-fiction
text

Section B:
Writing
Writing to present
a viewpoint

Total exam time:

1 hour and 45 minutes

23rd May

Total exam time:

1 hour and 45 minutes

6th June



BROOKFIELD COMMUNITY SCHOOL

COMMITTED TO EXCELLENCE

How do I prepare for English Literature?



#1 Know your texts!

Ac	t 1	Act 2	Act 3	Act 4	Act 5
Proph	necies	Regicide	King	Apparitions	Rebellion







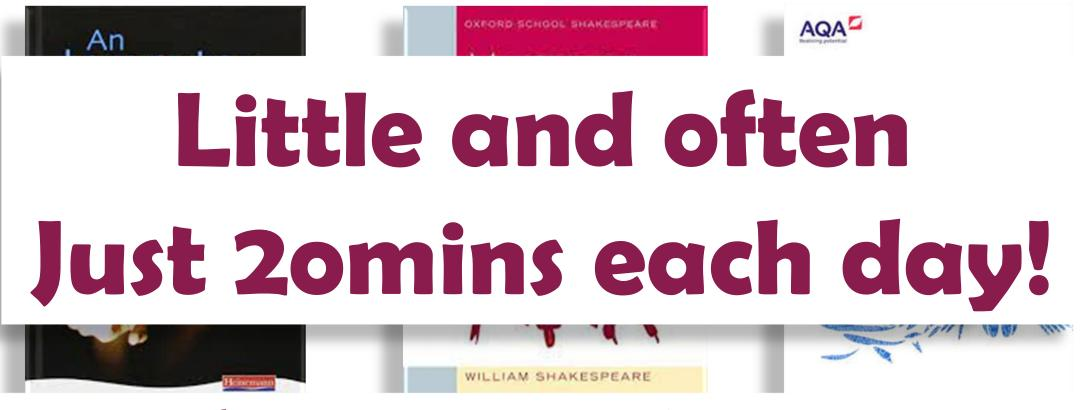








Re-read your set texts - focus on key parts



Watching performances is also a good way to revise...but be careful because not all productions follow the original plot!

An Inspector Calls Lit Paper 2 Sec A

The question:

You will be given a choice of 2 questions; you answer <u>one</u>. You will have **50 minutes.**

Questions will be on character / theme / Priestley's message and stagecraft.

Possible question focus:

Characters: Mr Birling, Mrs Birling, Sheila, Eric, Gerald, Eva Smith, Inspector Goole

Character groups or comparisons: older vs younger generation / males / females / rich / poor

Themes: responsibility / age / social class / attitudes / morality / society / Socialism vs Capitalism

Priestley's message / stagecraft: how he uses the characters / moral message / how tension is created.

Key context:

- Written in **1945**; first performed 1946.
- Post war era; sense of need for change.
- Introduction of the welfare state.
- Labour government just elected.
- Written about 1912 society.
- Pre-war optimism of wealthy.
- Huge inequalities in social classes.
- Time of political unrest in Europe but also amongst workers – labour strikes.
- Suffragettes women's rights.

Priestley's socialist message: 'We don't live alone. We are members of one body. We are responsible for each other.'



Dramatic devices:

Dramatic irony
Lighting changes
Entrances and exits
Stage directions
Eva – absent
character / construct
Inspector – voice of
Priestley
Structure of play –
morality play

Key terms:

class

Socialism = society
focused on equality
Capitalism = society
built on profit
Bourgeoisie = rich
capitalists
Proletariat = working

Act 1:

Engagement party – Sheila and Gerald. **Birling's engagement speech** p6/7

Arrival of inspector, lighting change p11

Interrogation of Birling for sacking Eva Smith p13-18 (Sheila and Mrs B absent)

Sheila re-enters and is told of the death.

Sheila's interrogation – getting Eva Smith sacked from Milwards p20-25 (Birling / Mrs B absent)

Inspector mentions change of name to Daisy Renton.

Argument between Gerald and Sheila (other characters absent).

Act 2:

Inspector re-enters to question Gerald. Mrs Birling enters – out of step with situation.

Gerald's interrogation of his actions towards Daisy Renton and affair p34-40 (Eric absent) Sheila hands back ring. Gerald leaves.

Mrs Birling's interrogation of her behaviour as part of the Brumley Women's Charity Organization p42-48 (Eric and Gerald absent) Mrs Birling says the father should be blamed. Sheila realises that Eric is involved. Eric enters.

Act 3:

Eric's interrogation of his behaviour towards the girl and theft p50-55

Inspector's final speech p55-56

Birling family left to blame themselves. Sheila questions who the inspector was. Gerald returns and tells them he was a **fake**. They get proof by calling Colonel Roberts. Further arguments between them.

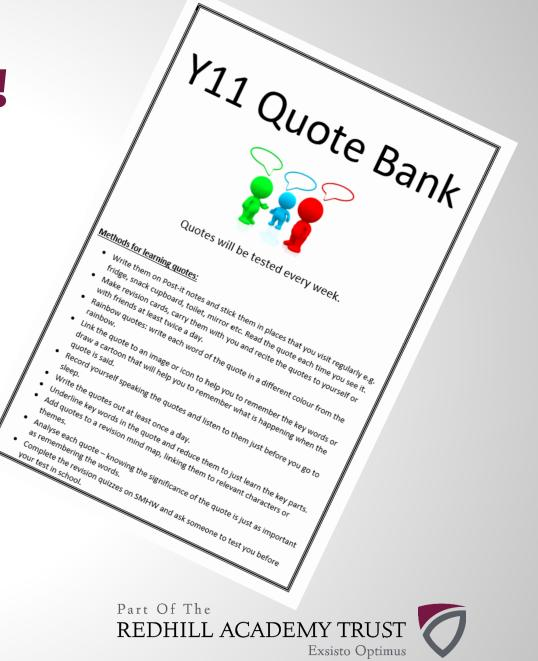
Gerald calls the infirmary for further proof – no girl has died. **Phone call** – Birling answers – girl has died; police inspector is

on his way.

#2 Know your quotes!

- Know some complete quotes
- Know key words e.g. 'brave in ribbons' / 'twice turned gown'
- Be familiar with others so that you can refer to specific moments in the text





Example quote card:

'I wear the chain I forged in life'

Key word analysis:

Marley's suffering
Chain = metaphor for
the sins he has
committed
Forged – sense of
violence

Themes / links across text:

Links to the theme of wealth and poverty — his greed becomes his direct punishment
Debt portrayed to be a trap in other parts —
Caroline's debt / Cratchit's life

Context:

Victorian greed is being criticised.

Belief in judgement day and purgatory – Marley cannot have a good death and eternal rest because of his sins – now trapped. Industrialisation - forge

#3 Know your 3 big ideas!

Macbeth (extract and whole play analysis):

Context:







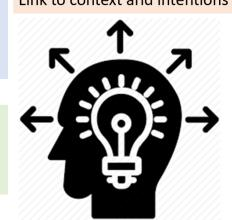
Big idea #1

Extract analysis – zoom in on language – at least 2 quotes. Link to context.

Introduction – set up your thesis about the question and contextualise where the extract comes from.

Big idea #2

Different part of the play – make connections from the extract. Remember quotes.
Link to context and intentions



Motifs / symbols:







Big idea #3

Differer Contras Develor

A Christmas Carol (extract and whole text analysis):

advance...

Conclusi Context:

you have the cont and Shal



Big idea #1

Extract analysis – zoom in on language – at least 2 quotes. Link to context.

Introduction – set up your thesis about the question and contextualise where the extract comes from.

Big idea #2

Different part of the novel – make connections from the extract. Remember quotes.
Link to context and intentions



Motifs / symbols:

Think through possible

essay questions in



Big idea #3

Different part of the novel.
Contrast? Change?
Development? Quotes / context

Conclusion – sum up the ideas you have explored. Link back to the context, didactic message and Dickens' intentions.





How is power and/or conflict presented in	Context (AO3)	Big idea 1 (point & evidence)	Big idea 1 (point & evidence)	Big idea 1 (point & evidence)	Best 3 poems to compare it to
Ozymandias by	Shelley was a poet of the 'Romantic period' (late 1700s and early 1800s). Romantic poets were interested in the power of nature. Shelley also disliked the idea of a monarchy and the oppression of ordinary people. He had been inspired by the French revolution – when the French monarchy was overthrown.				
	The poem was published in 1794, and time of great poverty is many parts of London. Much of his work was influenced by his political views: he believed in social and racial equality. This poem is part of the 'Songs of Experience' collection, which focuses on how innocence is lost and society is corrupt. He also questioned the teachings of the Church and the decisions of Government.				
Charge of the Light Brigade by Alfred	As Poet Laureate, he had a responsibility to inspire the nation and portray the war in a positive light: propaganda. Although Tennyson glorifies the soldiers who took part, he also draws attention to the fact that a commander had made a mistake: "Someone had blunder'd". This was a controversial point to make in Victorian times when devotion to power was expected.				
Exposure by Wilfred Owen	Written in 1917 before Owen went on to win the Military Cross for bravery, and was then killed in battle in 1918: the poem was written by an actual soldier. Of his work, Owen said: "My theme is war and the pity of war". Despite highlighting the tragedy of war and mistakes of senior commanders, he had a deep sense of duty: "not loath, we lie out here" shows that he was not bitter about his suffering.				
Storm on the Island by Seamus Heaney	Heaney was Northern Irish, he died in 2013. This poem was published in 1966 at the start of 'The Troubles' in Northern Ireland: a period of deep unrest and violence between those who wanted to remain part of the UK and those who wanted to become part of Ireland. The first eight letters of the title spell 'Stormont': this is the name of Northern Ireland's parliament. The poem might be a metaphor for the political storm that was building in the country at the time.				
Bayonet Charge by	Published in 1957, but most-likely set in World War 1. Hughes' father had survived the battle of Gallipoli in World War 1, and so he may have wished to draw attention to the hardships of trench warfare. He draws a contrast between the idealism of patriotism and the reality of fighting and killing. ("King, honour, human dignity, etcetera")				
Remains by Simon Armitage	"These are poems of survivors – the damaged, exhausted men who return from war in body but never, wholly, in mind." (Simon Armitage) Poem coincided with increased awareness of PTSD amongst the military, and increased sympathy amongst the public – many of whom were opposed to the war in Iraq				
War Photographer	Like Tennyson and Ted Hughes, Duffy was the Poet Laureate. Duffy was inspired to write this poem by her friendship with a war photographer. She was intrigued by the challenge faced by these people whose job requires them to record terrible, horrific events without being able to directly help their subjects. The location is ambiguous and therefore universal: ("Belfast. Beirut. Phnom Penh.")				



BROOKFIELD COMMUNITY SCHOOL

COMMITTED TO EXCELLENCE

How do I prepare for English Language?



#1 Know the questions!

Language Paper 1	Language Paper 2
Q1: List 4 things	Q1: True / false statements
Q2: How does the writer use language to?	Q2: Summarise both texts (SQI SQI)
Q3: How does the writer structure the text to interest the reader?	Q3: How does the writer use language to?
Q4: A student said '' To what extent do you agree?	Q4: Compare the writers' viewpoints / perspectives / feelings about
Q5: Description / narrative – one question based on picture	Q5: Write to express your point of view (GAP)





The finot answers the suestions.

If you miss out Q2:

8 marks = dropping more than 1 grade

If you miss out Q3:

8700

8702

8700

8 marks / 12 marks = dropping more than 1 or 2 grades

If you miss out Q4:

20 marks / 16 marks = dropping 3 or more grades!

If you miss out Q5:

40 marks = almost certainly not a pass grade!

#2 Know the approach!

Paper 2 Question 2 (summarise):







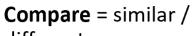
Model scaffold – if you need it...



Statement = idea (A)

Quote = evidence (A)

Inference = suggests (A)





Statement = idea (B)

Quote = evidence (B)

Inference = suggests (B)





2-3 WHAT? HOW? **WHY? PETALs**

Be precise about **HOW** – identify language techniques / zoom in on key words

Model scaffold – if you need it
The writer uses(technique) to
(link to Q) in
(quote). The use of
(zoom in on key word or image)
connotes / implies (what it
makes you think of). The writer
wants the reader to think / feel



For top marks, develop the WHY in detail and think about the bigger picture – how the language of the paragraph links to the ideas in the whole text.

Language Paper 1 Q1-4

Key info: One text

40 marks 1 hour

At the start:

15 mins reading time Read the questions, then read the whole text.

Q1: List 4 things about...

- 1. Highlight the key words in the Q
- 2. Box off the section (lines _ to _)
- 3. Highlight the key quotes
- Write 4 different short sentences that are about the key words.

 4 marks

Key techniques:

Language: imagery / metaphor / simile / personification / sibilance / alliteration / contrast / adjective / adverb / sensory language / onomatopoeia / tripling
Structure: foreshadowing / flashback / chronology / dialogue / cohesion / flashback / cyclical structure / symbolism / contrast / juxtaposition / characterisation / setting

Q2: How does the writer use language to ...?

Will be about one paragraph / short section of the text, printed on the paper.

- 1. Highlight the key words in the question
- 2. Highlight 4-5 key quotes where the writer has used language effectively.
- 3. Write 3 PETALs remember to zoom in on the techniques used by the writer and zoom out on the writer's intentions.

Support: The writer has used... (technique) for example... (quote) to... (zoom in) This has the effect of... (zoom out)

Challenge: Embed and link quotes that have similar effects. Layer up your analysis.

Consider how the language works in the

bigger picture of the text.

Q3: How does the writer structure the text to interest you as a reader?

You need to write about the whole of the text.

- Think about how the text starts, develops and ends. Identify where the writer shifts the focus of the text.
- Write 3 PETALs beginning, middle, end.
 Try to include the structural techniques used. Remember quotes / line numbers.

Support: The writer starts by focusing on... As the text progresses, the writer shifts the focus to... At the end of the text...

Challenge: Focus on the effect of the structure. Can you find any links between the start and the end of the text?

8 marks

Q4: A student said '....' To what extent do you agree?

20 marks

The question is asking you to evaluate the effectiveness of the text. It is generally easiest to agree with the student.

8 marks

- 1. Highlight the key words in the statement. Highlight evidence you could use to support it.
- 2. Express your view I agree / partially agree / fully agree that... (reword the statement)
- 3. Use PETALs to explain why you agree. You can focus on language techniques or structural techniques that the writer used. You must use quotes and explain the effect intended.

Support: The writer used...(technique) in... (quote)... to have the effect of... The key word... suggests... and makes the reader feel...

Challenge: Consider whether you can also challenge the statement. Make links across the text.

Language Paper 1 Question 5

Key info:

Writing 40 marks 45 mins

Choice of two questions:

Writing to describe Writing to narrate (tell a story)

How is it marked?

24 marks: how you organise your writing and make it effective for the reader
16 marks: technical accuracy – spelling, punctuation and grammar but also sophistication of sentence structures and vocabulary.

The picture:

Could be:

A person

A place

Will be linked to one of the two questions. Use it as a starting point for your ideas. You do not need to be restricted by it. It's often a good idea to try to imagine yourself in a similar situation that you have experience of.

How do I structure my answer?

DROP: 'step into the picture'; grab the reader's attention – setting / character / dialogue

SHIFT: move the focus to something else – change the mood / weather / location / character / time / perspective

ZOOM IN: say a lot about a little

ZOOM OUT: take the wider perspective again

LINK UP: end by creating a link to a different part of the text



Techniques you might want to include:

Metaphor

Simile

Personification

Alliteration

Sibilance

Pathetic fallacy

Sensory language (sight, smell, taste, sound,

texture)

Assonance

Onomatopoeia

Expanded noun phrases

Tripling

Juxtaposition / contrast

A single sentence paragraph

Dialogue (small amounts)

Circular structures

Repetition

What's the difference between description and narration?

Similar skills needed for both.

Description should focus on one moment and describe the scene / person in a lot of detail. Description shouldn't use a lot of dialogue. This one is generally better for an exam answer.

Narrative needs to have some plot and character development but be careful – you do not have a lot of time. Don't include lots of events or lots of dialogue. Keep it simple, often it is easiest to write the opening of a story.

Don't forget to plan and check your answer!!

#3 Practise and prepare!

The best way to prepare for the Language papers is to practise the questions.

Your revision challenges have already been preparing you but the more practice you can do, the better.





Please write clearly in block capitals.				
Centre number	Candidate number			
Surname				
Forename(s)				
Candidate signature				

GCSE

ENGLISH LANGUAGE

Paper 2 Writers' viewpoints and perspectives

Friday 8 June 2018 Morning Time allowed: 1 hour 45 minutes

Materials

For this paper you must have:

Source A and Source B – which are provided as a separate insert.

Instructions

- Answer all questions.
- Use black ink or black ball-point pen.
- · Fill in the boxes at the top of this page.
- You must answer the questions in the spaces provided.
 Do not write outside the box around each page or on blank pages.
- Do all rough work in this book. Cross through any work you do not want to be marked.
- · You must refer to the insert booklet provided
- You must not use a dictionary

Informatio

- · The marks for questions are shown in brackets.
- The maximum mark for this paper is 80.
- There are 40 marks for Section A and 40 marks for Section B.
- You are reminded of the need for good English and clear presentation in your answers.
- · You will be assessed on the quality of your reading in Section A.
- You will be assessed on the quality of your writing in Section B.

Advic

- You are advised to spend about 15 minutes reading through the sources and all five questions you have to answer.
- You are advised to plan your answer to Question 5 before you start to write.
- You should make sure you leave sufficient time to check your answers.



IB/G/Jun18/Er

8700/2

For Examiner's Use

2

3



The importance of writing

Don't forget about the importance of Q5 answers – worth 50% of your final mark!





The examiners are looking for:

A range of vocabulary and language devices

It's not so much WHAT you write it's HOW you write it!

Standard English and accurate spelling and grammar.





The importance of sentence variety!

HOW MANY OF THESE TYPES OF SENTENCE CAN YOU INCLUDE IN YOUR DESCRIPTIVE WRITING?

2Ad

Examples:

- a) Mr Twit was a dirty, horrible man with long, soggy spaghetti in his beard.
- b) It was a sparse, dry desert with a calming, exotic oasis in the distance.

3_ed

vamnles

Confused, shocked, scared, the children ran from the burning building!

Excited, elated, thrilled, she won the dance competition.

Rule:

HOW MANY OF THESE TYPES OF SENTENCE CAN YOU INCLUDE IN YOUR OPINION WRITING?

Some; others sentences

Examples

Some people love football; others just can't stand it.

Imagine 3 examples:

Examples: Imagine a place where the sun always shines, where wars never happen, where no-one ever dies: in the Andromeda 5 system, there is such a planet.

Learning a variety of sentence structures, in advance, will improve your grade!

anybody up

Rule: A sentence starts with a verb to give it more importance. The verb is always followed by a comma and then a name or personal pronoun the, she, they, it) followed by the rest of the sentence.

Happily, she skipped along the gravely path.

Rule: Emotion first followed by the actions that are caused by the emotion. Putting the word first gives more weight to the emotion. When teaching produce an AZ list of emotions the children could use (e.g.: Afraid, Brave, Cantanherous etc.)

Ad, same ad

Examples

He was a fast runner, fast because he needed to be.

It was a cold planet, cold due to the distance from the sun.

Rule: Same adjective used twice. The second adjective repeated straight after a comma.

____ing, ____(

Examples

- Dancing in the studio, she watched in the mirror as a ghost appeared.
- Skipping along the street, he stopped abruptly when a car screeched past.

hile:

The sentence must begin with a verb ending in "ing" followed by a location of the action

NOUN, which, who, where

Examples:

- Snakes, which scare me, are not always poisonous.
- My pet dog, who only has three legs, loves to chase seagulls.
- The deserted beach, where the shipwreck was found, can only be reached by sea.

Rule:

Use commas to embed a clause in a sentence, add information that links with the sentence topic and start the clause with which, who or where.

All the Ws

Examples:

Would there ever be another opportunity like this one?


The would take over his role now?

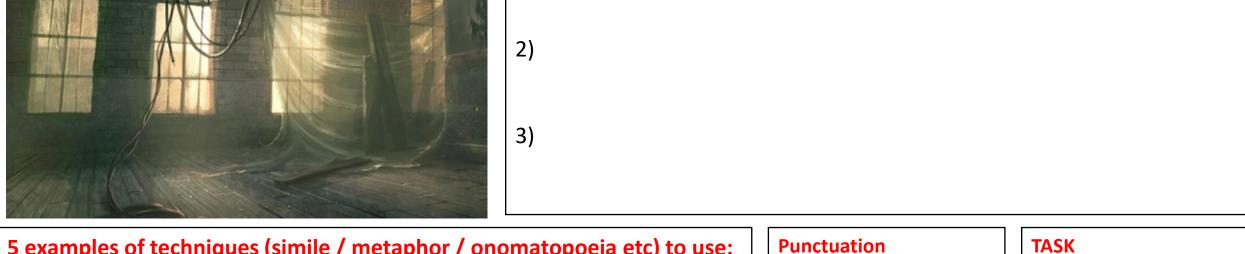
What if you had all of the money in the world?

Why do zebras have stripes?

Rule:

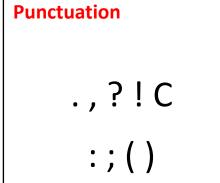
Your short sentence must start with one of the following W words: Who? What? When? Where? Why? Would? Was? Will? What if?





5 examples of techniques (simile / metaphor / onomatopoeia etc) to use: 1) 2) 3) 4) 5)

DROP/ SHIFT/ ZOOM IN/ ZOOM OUT/ LINK UP – 5 focuses



Describe a derelict

this picture.

place as suggested by

3 <u>interesting</u> words to use for each focus (senses, adjectives & adverbs):

Working hard is important. But there is something that matters even more: Believing in Yourself. - Harry Potter



